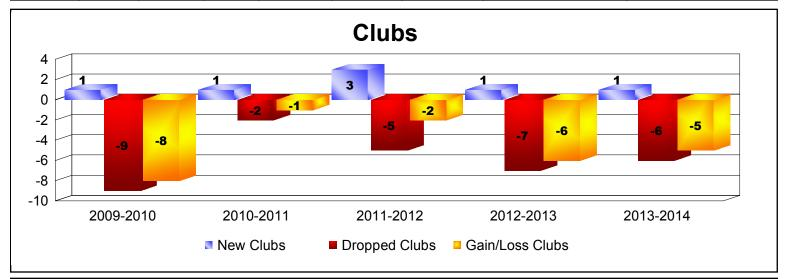
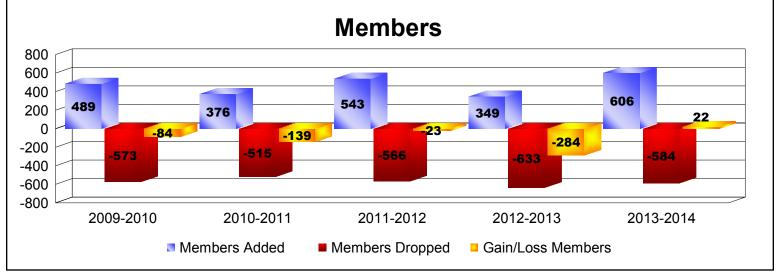
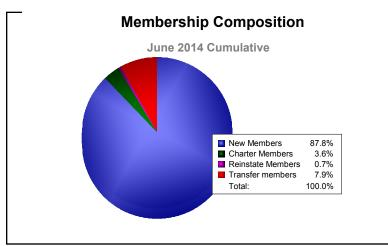
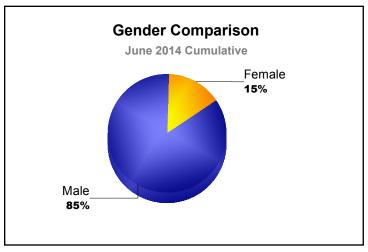
District 330 B As of June 2014 Cumulative

Year	New Clubs	Dropped Clubs	Gain/ Loss Clubs	New Members	Charter Members	Reinstate Members	Transfer Members	Total Member Added	Total Members Dropped	Gain/ Loss Members
2009-2010	1	-9	-8	423	34	13	19	489	-573	-84
2010-2011	1	-2	-1	329	28	6	13	376	-515	-139
2011-2012	3	-5	-2	426	84	20	13	543	-566	-23
2012-2013	1	-7	-6	293	37	7	12	349	-633	-284
2013-2014	1	-6	-5	532	22	4	48	606	-584	22
Average	1	-6	-4	401	41	10	21	473	-574	-102









MBR0065 Page 1 of 1 9/2/2014 12:30:37PM